

Results Presentation 2012 Ströer Media AG 26 March 2013

Ströer group developments in 2012



- FY organic revenue growth (-4.0%) and operational EBITDA (-19.1%) mainly down due to rather unfavorable market dynamics
- Q4 organic revenues improved over prior quarter and finished -1.1% y-o-y thanks to positive sales development in Turkey and Poland
- Positive impact from cost cutting leading to 2% lower FY overhead costs in the Group
- **Reported net income** slightly improved over last year helped by FX effects
- Capital expenditure of around 43m€ coupled with leverage ratio of 2.8x at year-end
- New **refinancing** package in place since 07/2012 with 5y maturity and lower interests
- SPA signing for **4 Online display companies** in Dec 12 with expected Q2/13 closing

Group financials at a glance: Softer results due to top line mix effects and cor



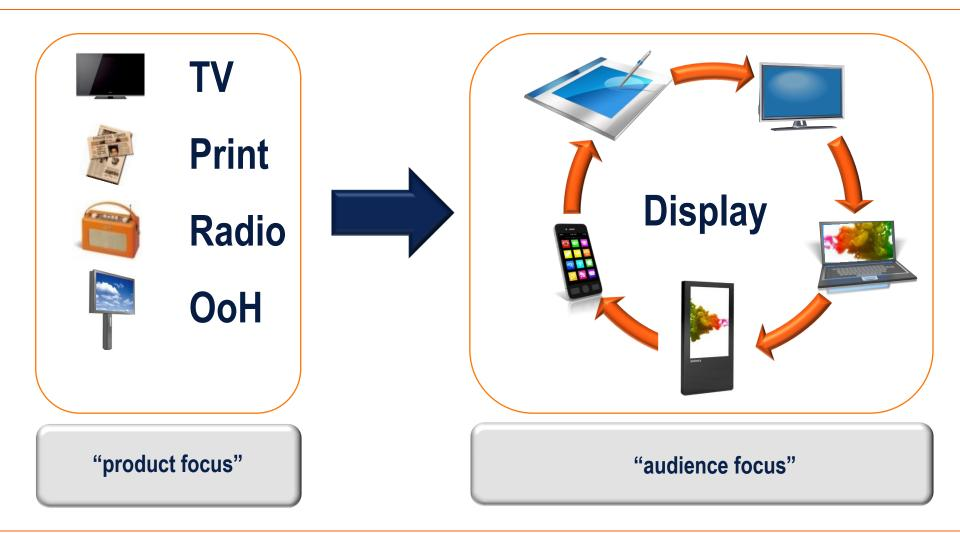
Softer results due to top line, mix effects and concession ramp up

€MM	FY 2012	FY 2011	Change
Revenues	560.6	577.1	-2.9%
Organic growth ⁽¹⁾	-4.0%	4.8%	
Operational EBITDA	107.0	132.3	-19.1%
Net adjusted income ⁽²⁾	24.0	40.3	-40.4%
Investments ⁽³⁾	42.6	52.0	-18.1%
Free cash flow ⁽⁴⁾	10.8	38.0	-71.5%
	31.12. 2012	31.12. 2011	Change
Net debt ⁽⁵⁾	302.1	304.3	-0.7%
Leverage ratio	2.8x	2.3x	+22.8%

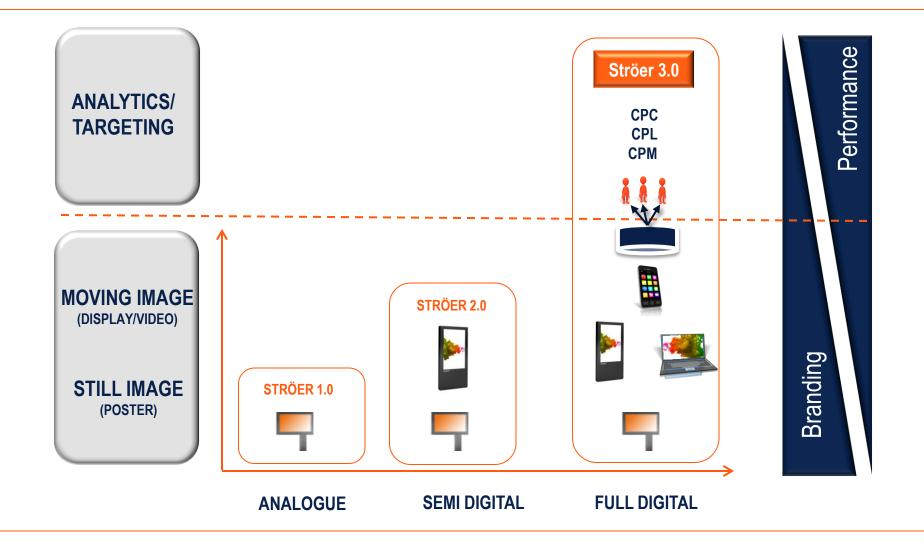
Notes: (1) Organic growth = excluding exchange rate effects and effects from the (de)consolidation and discontinuation of operations; (2) Operational EBIT net of the financial result adjusted for exceptional items, amortization of acquired intangible advertising concessions and the normalized tax expense (32.5% tax rate); (3) Cash paid for investments in PPE and intangible assets; (4) Free cash flow = cash flows from operating activities less cash flows from investing activities; (5) Net debt = financial liabilities less cash (excl. hedge liabilities)



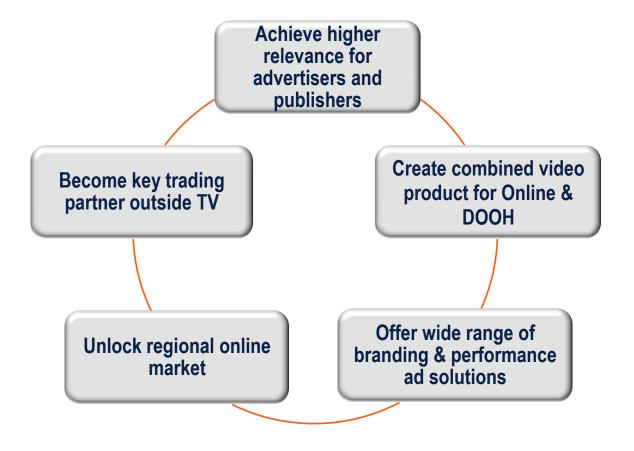
Technical barriers between different media erode



Ströer 3.0 – Strong platform for sustainable growth in the digital age



Ströer 3.0 – Key objectives





Operational Achievements 2012

1

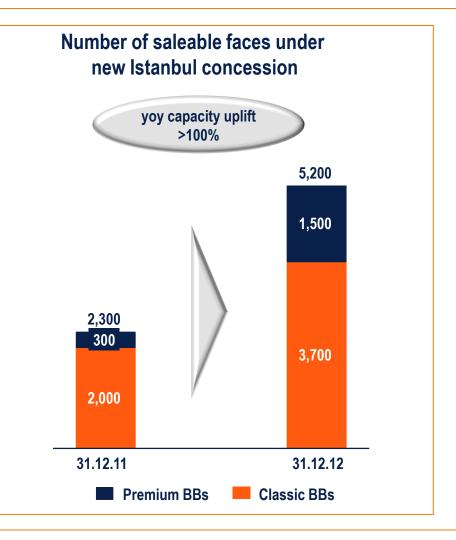
Significant increase in capacity from new Istanbul BB contract



Concession Highlights:

- As of 31.12.12 number of BB ad faces increased >100% yoy
- Share of premium BB reached ~30%
- New capacity strong contributor to positive Q4 trading in Turkey
- In 2012 capex in mid single digit m€ area
- Further roll-out of premium BB earmarked for 2013

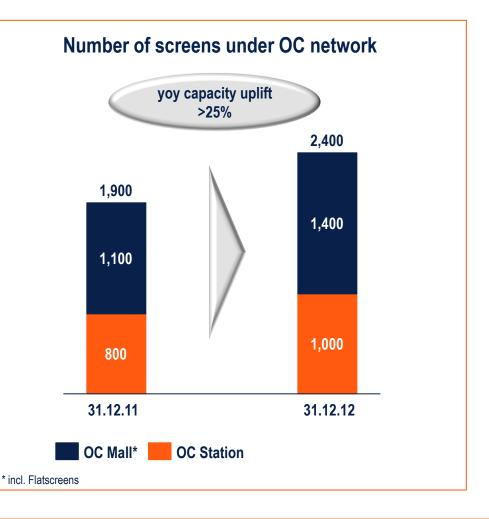




OoH Channel notably contributed to German DOOH sales in 2012

- With ~2,400 screens one of the largest digital moving picture networks with national reach
- Ströer's digital out-of-home business already contributes ~9% to German revenues
- Increased density of network planned in 2013 with further single digit m€ investments
- Digital networks unlock ad budgets previously spent in other media:





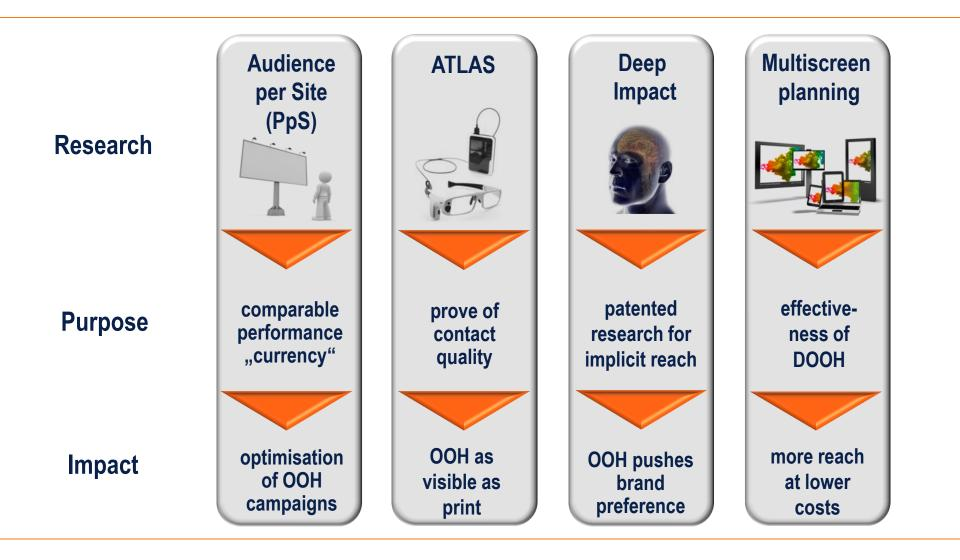
Roll-out of large digital LED screens in BlowUP

- Permanent boards installed in UK (Birmingham) and NL (Amsterdam)
- Further international network expansion planned in 2013
- Sites in Germany mostly on temporary basis (currently Berlin)
- Share of digital revs in Q4 2012: ~3%
- Well known brand names on screen

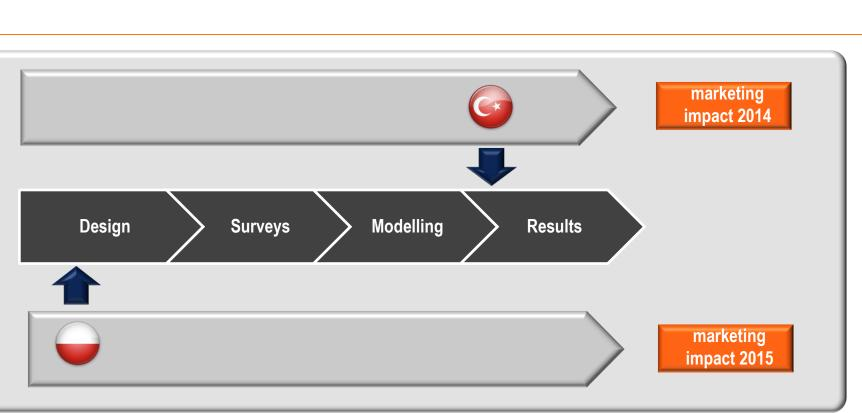




Further release of market research to bolster OOH sales



International audience measurement projects underway



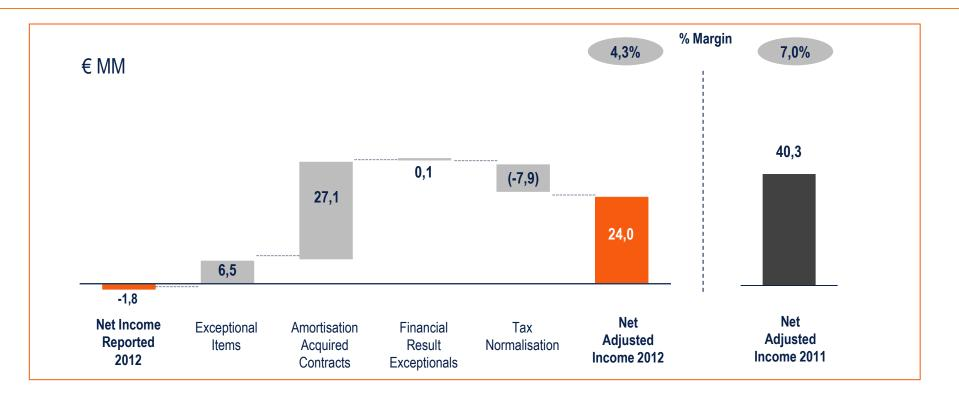
- Internationally recognised audience measurement methodology being rolled out (POSTAR based)
- Industry approach beneficial for purposes of independence and cross-media use
- Results will be valid foundation to calculate ROI of ad campaigns

	-4400 	10 10 10	52	19.43	12	1	14		N	B' \ \	
1990	14	40 nn	58.24	+1.82	19.92	-4	24		21	340	1000
			Finan	cials							
	10.07	15	12.36	1.42	4.2	15	Μ	N	L.	838	
			27.87	18.92 L	-40						
	+2.54 🌰	4.52	12.34		1200	N					
	+0.92	+21.3	8.95	10,94 A	N	62]	124				
		+3.82	37.10	1.46 🛓		43 28	124				
	<u>CIA</u>	7	LAST		1	LIST	US I				
1204	+1.50 Å	+1/ 7	97.22		+3.92	23	484 4				
09	+0.04 Å	<u>à</u>	Ŵ	63 ▲ +1.22 ▲	+1.87 +1.98	84 84	474				
		.62	63.74	±1.44 ▲ +9.83 ▲	1.89	88	184				
	+1.46	13.92	4.35	18.00 A	43.53	25 32	424				
	+3.76	+1	12.03	18.43	+7.98	33	151				
			92,23	1.02	1014-	15	164				
		+1.99	10.04	19.87	42,99 4.67	23	151				
	122	+0.89	29.41	1.42	32	317	101				
			29.73	12.54	13.87	11	set .		3	1934	

Ströer Group FY 2012 P&L management view:

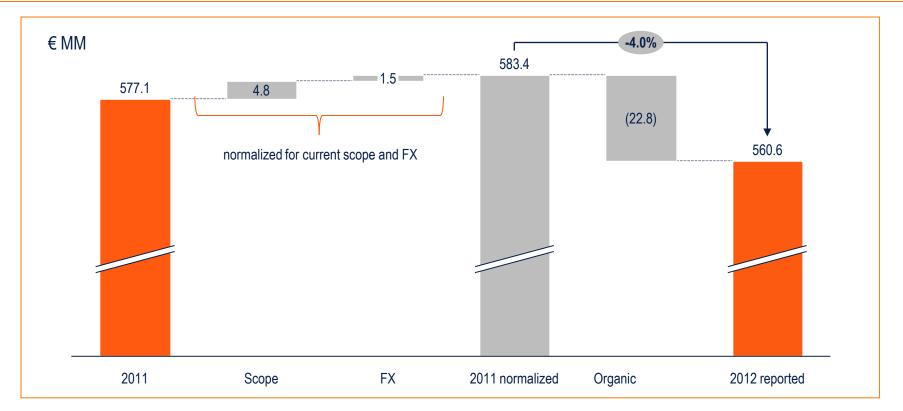
(€ MM)	2012	2011	Change(%)
Revenue	560.6	577.1	-3
Direct costs	-325.7	-313.4	-4
SG&A	-134.5	-137.4	+2
Other operating result	6.6	5.9	+11
Operational EBITDA	107.0	132.3	-19
Margin %	19.1	22.9	
Depreciation	-37.1	-33.7	-10
Amortisation	-29.6	-30.5	+3
Exceptional items	-6.5	-11.2	+42
EBIT	33.7	56.9	-41
Net financial result	-31.9	-49.8	+36
Income taxes	-3.6	-10.7	+66
Net income	-1.8	-3.6	+50
Net adjusted income	24.0	40.3	-40
Margin %	4.3	7.0	

Net adjusted earnings decreased in absolute & relative terms vs. LY



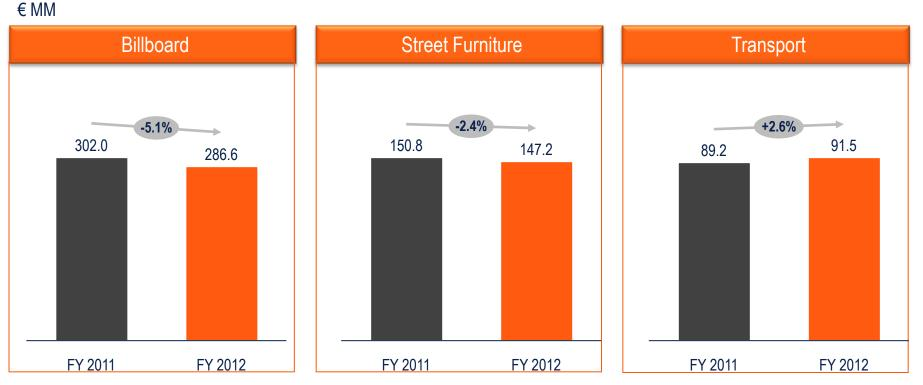
- Key adjustments are one-off items recorded in EBITDA and amortisation on acquired concessions
- Exceptional items mainly include transactions costs in connection with group refinancing, online acquisition and restructuring measures in Germany

Group organic revenue growth bridge: Without scope and FX effects revenues fell 4.0% vs. last year



- Scope effects relate to ECE flatmedia in Germany and small bolt-on take-over in Turkey
- FX adjustments mostly driven by appreciation of Turkish Lira vs. EUR
- Just -1.4% group organic growth w/o effects from single Telco client & terminated sales contracts in TR

Product group performance: Fewer national campaigns impacting Billboards & Street Furniture



- Billboard performance notably affected by temporary lower demand from key accounts
- Softer trading in Street Furniture reflects lower national client business
- Improved transport revenues especially in H2/2012 backed by growing digital business

Ströer Germany: Revenues down due to lower volume of national campaigns

€MM

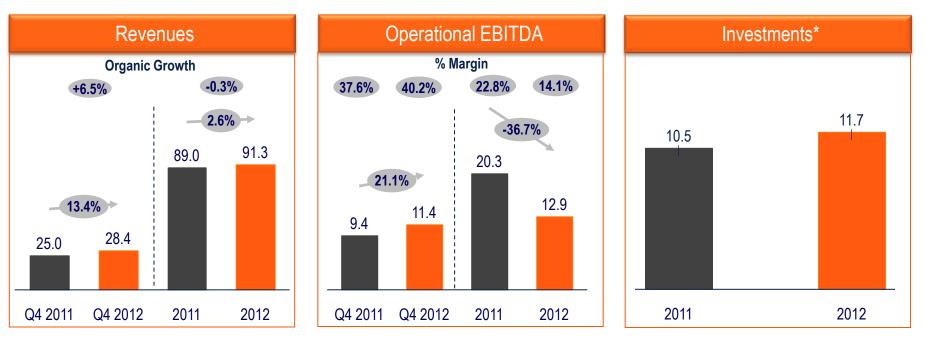


- Underlying organic revenue growth excluding one-off customer effect only -1.6%
- Share of digital revenues increased from 8% to 9% in 2012
- Less favorable product mix of national campaigns impacted Operational EBITDA margin

Ströer Turkey: Notable return to growth in fourth quarter of 2012



€MM



- 2012 organic rev. growth without effect from sales contracts terminated last year stood at +2.7%
- Disproportionate direct cost increase from new Istanbul fixed rents and rent inflation adjustments
- Capex increase mainly reflects >2000 incremental BB/PBB faces in Istanbul

Ströer Rest of Europe*: Softer full year trading but improved performance in Q4

€MM



blowUP

media

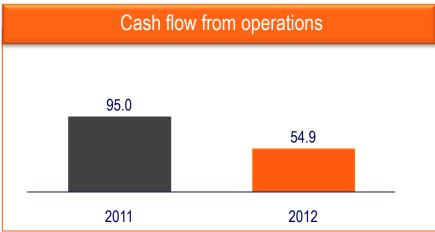
- Key sport events (UEFA Euro/Olympics) slowed down ad activity in PL but also in BUM countries
- Ströer Poland with positive organic revenue growth and margin improvement in Q4
- blowUP with softer topline and results mainly due to lower volume of cross-border deals

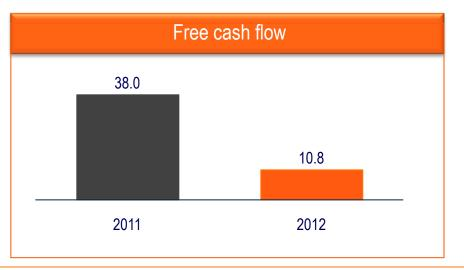
* blowUPMedia Group and Ströer Poland

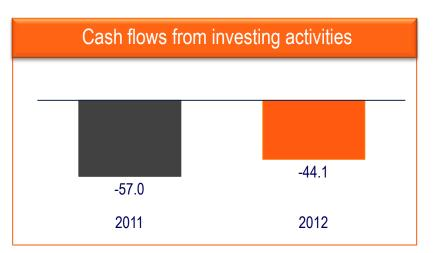
** Cash paid for investments in PPE and intangible assets

Group free cash flow: Savings in investments cannot offset decline in operating cash flow

€MM



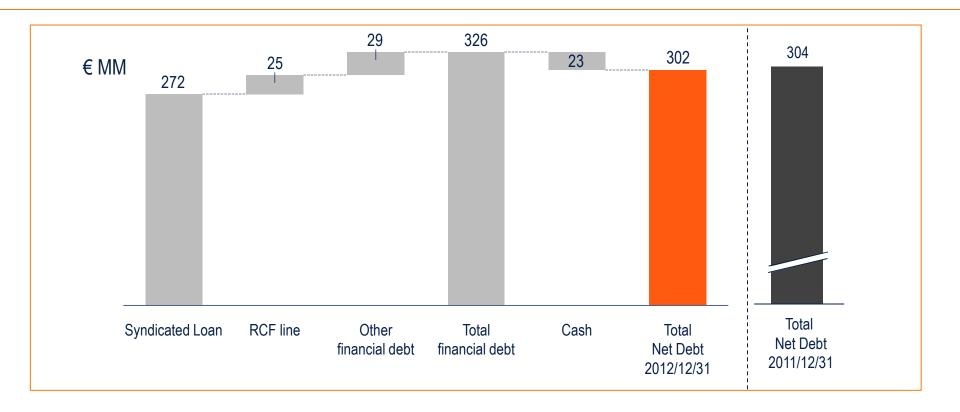




Comments

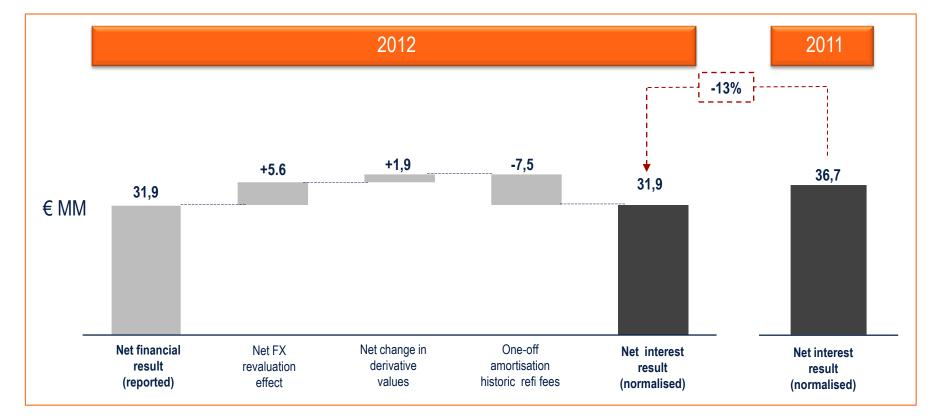
- Declining operational cash flow in line with movement in underlying profit development
- Moderate positive working capital effect
- Lower investing cash flow despite growth investments in Istanbul and Germany

Slight improvement in net debt position despite softer trading



- Reduction in operational EBITDA leads to higher leverage ratio of 2.8x vs. 2.3x recorded last year
- New corporate loan agreement in place since July 2012 allowing for more flexibility and better terms
- Reduction in cash balance due to repayment of gross debt as part of refinancing

Underlying net interest charge further improved in 2012



- Blended "all in" cash interest coupon accounted for some 6,9% in 2012
- 300m€ of interest hedges terminated in October 2012 and lead to further interest savings in 2013
- New loan agreement provides for leverage-linked interest margins between 175 and 360 basis points

For the first quarter 2013, we expect to see a continuation of the positive momentum already witnessed in the last quarter in Turkey and Germany and thus anticipate an increase of the organic group revenue of +5%. In the second quarter we expect to see - due to currently reluctant client bookings - a temporary halt in the slight upward trend estimated for the fullyear.

Q&A Session with Ströer AG's Executive Board



Udo Müller

CEO



Alfried Bührdel CFO



Christian Schmalzl COO

Disclaimer

This presentation contains "forward looking statements" regarding Ströer Out-of-Home Media AG ("Ströer") or Ströer Group, including opinions, estimates and projections regarding Ströer 's or Ströer Group's financial position, business strategy, plans and objectives of management and future operations. Such forward looking statements involve known and unknown risks, uncertainties and other important factors that could cause the actual results, performance or achievements of Ströer or Ströer Group to be materially different from future results, performance or achievements expressed or implied by such forward looking statements. These forward looking statements speak only as of the date of this presentation and are based on numerous assumptions which may or may not prove to be correct. No representation or warranty, express or implied, is made by Ströer with respect to the fairness, completeness, correctness, reasonableness or accuracy of any information and opinions contained herein. The information in this presentation is subject to change without notice, it may be incomplete or condensed, and it may not contain all material information concerning Ströer or Ströer Group. Ströer undertakes no obligation to publicly update or revise any forward looking statements or other information stated herein, whether as a result of new information, future events or otherwise.